WORKFORCE DIRECTOR'S REPORT

Chad Houston, Director of Workforce Strategy
Office of Economic and Workforce Development


Prepared for Workforce Investment San Francisco (WISF) Executive Committee Meeting





ECONOMIC INDICATORS – UNEMPLOYMENT RATE

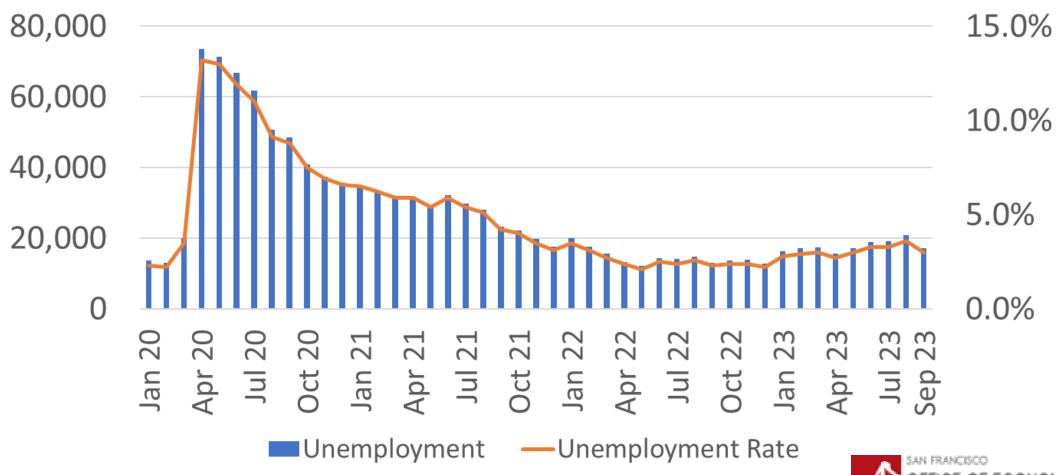
SF Unemployment Rate				
SF County	Unemployment	Rate		
Sep 2022	12,300	2.1%		
Oct 2022	12,500	2.2%		
Nov 2022	13,300	2.3%		
Dec 2022	11,700	2.0%		
Jan 2023	16,200	2.8%		
Feb 2023	17,100	2.9%		
Mar 2023	17,400	3.0%		
Apr 2023	15,700	2.7%		
May 2023	17,200	3.0%		
Jun 2023	18,800	3.3%		
Jul 2023	19,100	3.3%		
Aug 2023	20,800	3.6%		
Sep 2023	17,200	3.0%		







ECONOMIC INDICATORS – UNEMPLOYMENT RATE



Source: CA EDD, US Bureau of Labor Statistics
*Preliminary



ECONOMIC INDICATORS – CHANGE IN EMPLOYMENT

Change in Area Employment Since December 2019 by Industry
SF Metro District (SF + San Mateo Counties)

			Change Since Dec	% Change Since
Industry	Dec 2019	Sep 2023*	2019	Dec 2019
Mining, Logging, & Construction	43,100	39,500	(3,600)	-8%
Manufacturing	39,100	38,900	(200)	-1%
Trade, Transportation, & Utilities	159,000	136,200	(22,800)	-14%
Information	100,700	123,500	22,800	23%
Financial Activities	87,400	87,100	(300)	-0.34%
Professional & Business Services	297,900	311,100	13,200	4%
Private Education & Health Services	149,000	162,300	13,300	9%
Leisure & Hospitality	150,200	128,000	(22,200)	-15%
Other Services	41,700	39,700	(2,000)	-5%
Government	132,700	135,700	3,000	2%
Farm	1,600	1,900	300	19%
TOTAL	1,202,400	1,203,900	1,500	0.12%

Source: CA EDD, US Bureau of Labor Statistics

*Preliminary



COMMUNITY HIGHLIGHTS

...



ECS was delighted to tour 1064 Mission with @sfoewd last week. We were honored to share about the impact of our CHEFS and REACH programs and want to thank OEWD for supporting our workforce development programs.







COMMUNITY HIGHLIGHTS







Last week, we visited our partners at San Francisco Conservation Corps (SFCC). SFCC is doing great work to support youth 18-26 with job training, career development, and employment in environmental jobs such as urban farming and e-waste management.






.

COMMUNITY HIGHLIGHTS







We recently hosted the Workforce Dream Keeper Kickoff at @SFAAACC, bringing together all of our @SFHumanRights partners in-person. At this special gathering, we discussed how we can all better collaborate & serve Black San Franciscans through workforce programs.

#dreamkeepersf





..

REGIONAL PARTNERSHIP

CERF Catalyst







RESOLUTION NO.

BOARD OF SUPERVISORS, COUNTY OF SAN MATEO, STATE OF CALIFORNIA

RESOLUTION CELEBRATING THE WORKFORCE DEVELOPMENT PARTNERSHIP BETWEEN SAN MATEO COUNTY AND THE CITY AND COUNTY OF SAN FRANCISCO THROUGH NOVAWORKS AND THE OFFICE OF ECONOMIC AND WORKFORCE DEVELOPMENT (OEWD)



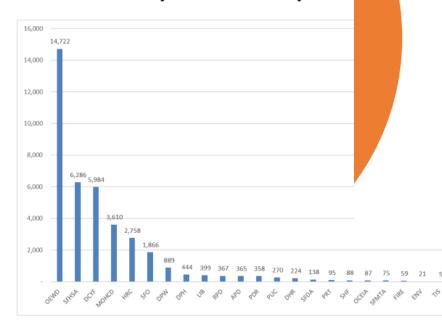


WORKFORCE ALIGNMENT



FY 21-22 Workforce Inventory Summary

- 39,112 "Unique Clients by Department"
- Nearly 80,000 Program Participants
- Over **27,223** Training Completions
- Over **12,417** Job Placements
- · Most City Workforce Contracts:
 - Goodwill Industries (5)
 - Young Community Developers (5)
 - San Francisco Conservation Corps (4)
 - Community Youth Center (4)
 - Larkin Street (4)



"Workforce Development" shall mean publiclyfunded services including:

- workforce navigation, employment, training, supportive, educational support, and youth development services;
- 2. in preparation for employment or placement in post-secondary education;
- which lead to family-sustaining wages, career pathways with an emphasis in highgrowth sectors or in-demand occupations, quality jobs, and/or union membership; and
- 4. prioritize participants who experience economic vulnerability.



BREAKING BARRIERS

SAN FRANCISCO OFFICE OF CIVIC ENGAGEMENT & IMMIGRANT AFFAIRS





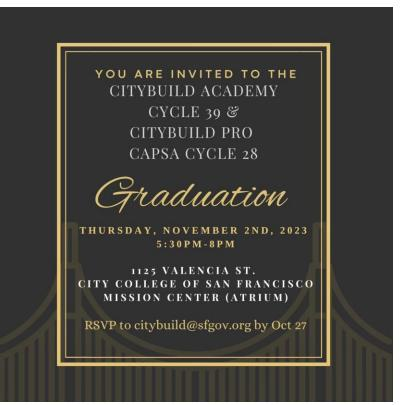
to Employment Initiative





NATIONAL APPRENTICESHIP WEEK







DISCUSSION

Chad Houston, Director of Workforce StrategyOffice of Economic and Workforce Development

Prepared for Workforce Investment San Francisco (WISF) Executive Committee Meeting



