

Welcome
Workforce Investment Board
San Francisco (WISF)
September 11, 2024

HOSTED BY: THE OFFICE OF ECONOMIC & WORKFORCE DEVELOPMENT

## RAMAYTUSH OHLONE LAND ACKNOWLEDGEMENT

The Workforce Investment San Francisco board acknowledges that we are on the unceded ancestral homeland of the Ramaytush (rah-my- toosh) Ohlone who are the original inhabitants of the San Francisco Peninsula. As the indigenous stewards of this land, and in accordance with their traditions, the Ramaytush Ohlone have never ceded, lost, nor forgotten their responsibilities as the caretakers of this place, as well as for all peoples who reside in their traditional territory. As guests, we recognize that we benefit from living and working on their traditional homeland. We wish to pay our respects by acknowledging the Ancestors, Elders, and Relatives of the Ramaytush Ohlone community and by affirming their sovereign rights as First Peoples.

## Housekeeping

#### Recording

Audio, video, and chat will be monitored and recorded.

#### Audio and Video

► We respect all participants in this convening today and want to create a safe space for all. By default, all participants will be muted and video is disabled. Video will be on for speakers only.

#### Public Comment

► To submit public comment, please select the Chat button at the bottom of your screen and send a message to "Public Comment". You can either put your question in the chat or request to speak.

### Agenda

- 1. Ohlone Land Acknowledgment, Announcements, and Housekeeping (Discussion Item)
- 2. Roll Call (Discussion Item)
- 3. Chair's Welcome (Discussion Item)
- 4. Adoption of the Agenda (Action Item)
- 5. Approval of Minutes from June 5, 2024 (Action Item)
- 6. Executive Director's Report (Discussion Item)
- 7. Workforce Director's Report (Discussion Item)
- 8. Labor Spotlight (Discussion Item)
- 9. OEWD Budget Update (Discussion Item)
- 10. Public Comment on Non-Agenda Items (Discussion Item)
- 11. Adjournment (Action Item)

## WORKFORCE DIRECTOR'S REPORT

Ken Nim, CityBuild Director


Office of Economic and Workforce Development





### **ECONOMIC INDICATORS – UNEMPLOYMENT RATE**

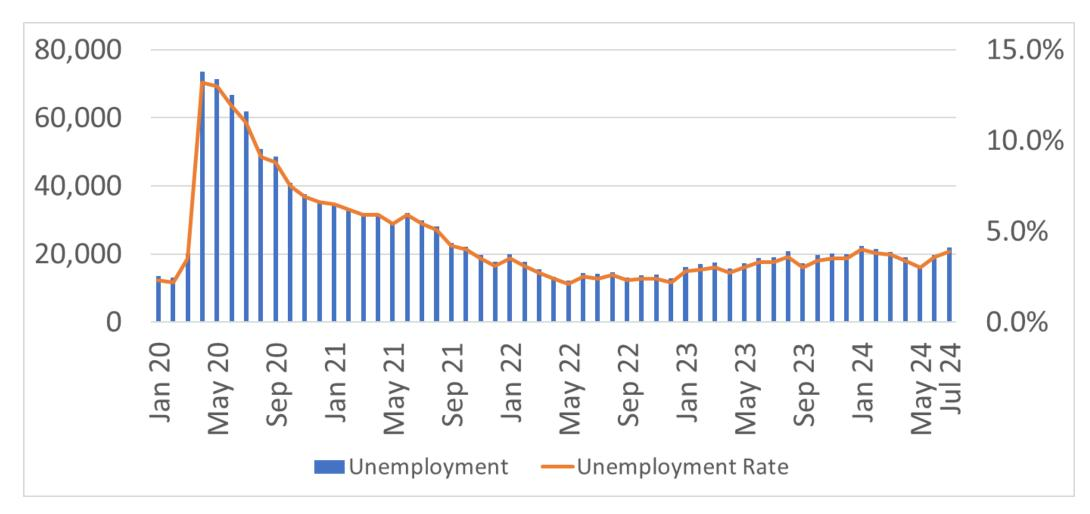
SF Unemployment Rate					
• •					
SF County	Unemployment Rate				
Jul 2023	19,100	3.3%			
Aug 2023	20,800	3.6%			
Sep 2023	17,200	3.0%			
Oct 2023	19,700	3.4%			
Nov 2023	20,100	3.5%			
Dec 2023	20,000	3.5%			
Jan 2024	22,400	4.0%			
Feb 2024	21,400	3.8%			
Mar 2024	20,600	3.7%			
Apr 2024	19,000	3.4%			
May 2024	16,700	3.0%			
Jun 2024	19,600	3.6%			
Jul 2024	22,000	3.9%			







#### **ECONOMIC INDICATORS – UNEMPLOYMENT RATE**





\*Preliminary



#### **ECONOMIC INDICATORS – CHANGE IN EMPLOYMENT**

## Change in Area Employment Since December 2019 by Industry SF Metro District (SF + San Mateo Counties)

31 Wicho District (51 - San Wateo Countries)				
Industry	Dec 2019	Jul 2024*	Change Since Dec 2019	% Change Since Dec 2019
Mining, Logging, & Construction	43,100	39,800	(3,300)	-8%
Manufacturing	39,100	34,600	(4,500)	-11.51%
Trade, Transportation, & Utilities	159,000	132,500	(26,500)	-17%
Information	100,700	108,800	8,100	8%
Financial Activities	87,400	80,900	(6,500)	<b>-7</b> %
Professional & Business Services	297,900	294,100	(3,800)	-1%
Private Education & Health Services	149,000	159,400	10,400	<b>7</b> %
Leisure & Hospitality	150,200	130,900	(19,300)	-13%
Other Services	41,700	41,100	(600)	-1%
Government	132,700	139,300	6,600	5%
Farm	1,600	1,900	300	19%
TOTAL	1,202,400	1,163,300	(39,100)	-3.25%

Source: CA EDD, US Bureau of Labor Statistics

\*Preliminary



#### **ECONOMIC INDICATORS – CHANGE IN EMPLOYMENT**

## Change in Area Employment Since December 2023 by Industry SF Metro District (SF + San Mateo Counties)

<b>31</b> 1	of Well's District (or Four Water Countries)					
Industry	Apr 2024*	Jun 2024	Change Since Apr 2024	% Change Since Apr 2024		
Mining, Logging, & Construction	39,000	39,800	800	2%		
Manufacturing	34,500	34,600	100	0.29%		
Trade, Transportation, & Utilities	131,100	132,500	1,400	1%		
Information	107,900	108,800	900	1%		
Financial Activities	79,300	80,900	1,600	2%		
Professional & Business Services	291,600	294,100	2,500	1%		
Private Education & Health Services	163,500	159,400	(4,100)	-3%		
Leisure & Hospitality	126,800	130,900	4,100	3%		
Other Services	40,000	41,100	1,100	3%		
Government	143,000	139,300	(3,700)	-3%		
Farm	1,800	1,900	100	6%		
TOTAL	1,158,500	1,163,300	4,800	0.41%		

Source: CA EDD, US Bureau of Labor Statistics

\*Preliminary



#### **COMMUNITY HIGHLIGHTS**





Mega Job Fair August 2024.mp4 (sharepoint.com)



#### **COMMUNITY HIGHLIGHTS**









#### **MEETING OF THE MINDS**






## **DISCUSSION**

Ken Nim, CityBuild Director

Office of Economic and Workforce Development





### **LABOR SPOTLIGHT**

**Meg-Ann Pryor**Operating Engineers Local 3





## WORKFORCE 24-25 BUDGET

Chad Houston, Director of Workforce Strategy
Office of Economic and Workforce Development







# What is San Francisco's approved FY 2024-25 budget?

\$15.9 Billion



## How much of the total budget is General Fund?

\$6.9 Billion



# What is OEWD's approved FY 2024-25 budget?

\$140.6 Million

## OEWD Budget Summary



.....

Division	FY 2023-24	FY 2024-25	Change from FY 2023-24	FY 2025-26	Change from FY 2024-25
Economic	\$85.1	\$74.6	(\$10.5)	\$54.9	(\$19.7)
Development	γοσι_	φ,	(720.0)	φοο	(4-0.7)
Film SF	\$1.6	\$0.9	(\$0.7)	\$0.9	\$0.0
Office of Small Business	\$3.8	\$3.8	\$0.0	\$4.3	\$0.5
Joint Development	\$15.3	\$15.2	(\$0.1)	\$15.3	\$0.1
Workforce Development	\$52.3	\$46.1	(\$6.2)	\$43.1	(\$3.0)
TOTAL	\$158.1	\$140.6	(\$17.5)	\$118.5	(\$22.1)

## Thank you for joining the Workforce Investment Board San Francisco

#### **QUESTIONS OR NEEDS? PLEASE CONTACT:**

IRIS.ROLLINS@SFGOV.ORG