Regular Meeting of the Building Inspection Commission

October 16, 2024

Agenda Item 4d

	August	September	October	November	December
BID					
Building Inspections Performed	5454	5,110			
Complaints Received	367	334			
Complaint Response within 24-72 hours	365	328			
Complaints with 1st Notice of Violation sent	81	84			
Complaints Received and Abated without NOV	185	171			
Abated Complaints with Notice of Violations	58	49			
Final Warning Letter Referred to Code Enforcement	46	49			
HIS					
Housing Inspections Performed	866	727			
Complaints Received	438	428			
Complaint Response within 24-72 hours	387	374			
Complaints with Notice of Violations issued	127	118			
Abated Complaints with NOVs	563	410			
# of Cases Sent to Director's Hearing	44	36			
Routine Inspections	93	62			
CES					
# of Cases Sent to Director's Hearing	65	84			
# of Order of Abatements Issued	13	19			
# of Cases Under Advisement	0	0			
# of Cases Abated	62	31			
Code Enforcement Inspections Peformed	695	579			
# of Cases Referred to BIC-LC	0	2			
# of Cases Referred to City Attorney	0	0			

	4th 1/4	4th 1/4	1st 1/4	1st 1/4	1st 1/4			
CODE ENFORCEMENT OUTREACH PROGRAMS								
Total people reached out to	45,619	45,619						
Counseling cases	264	264						
Community Program Participants	6,118	6,118						
Cases Resolved	156	156	i l					



B-10

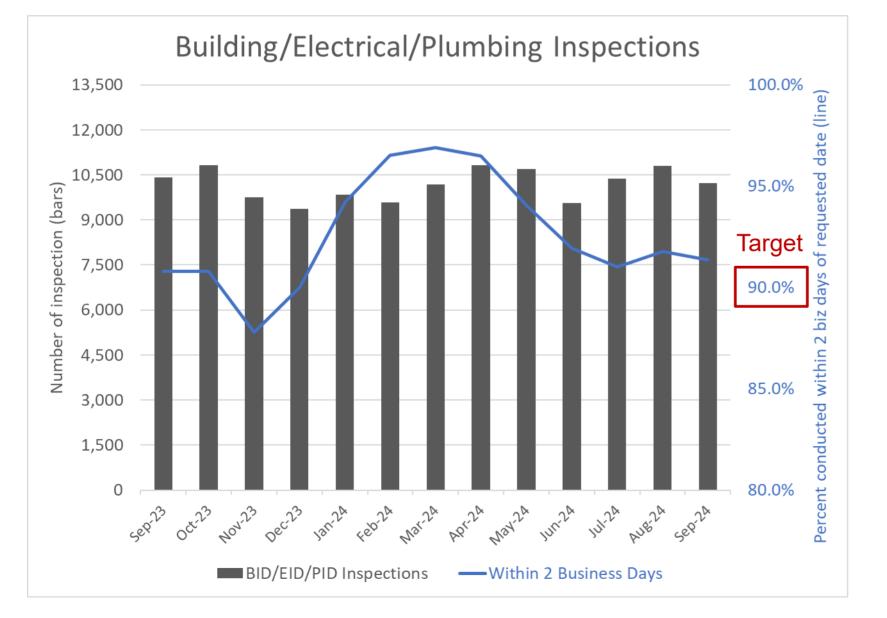
and the same

-18- A

Inspection Services Update Building Inspection Commission, October 16, 2024

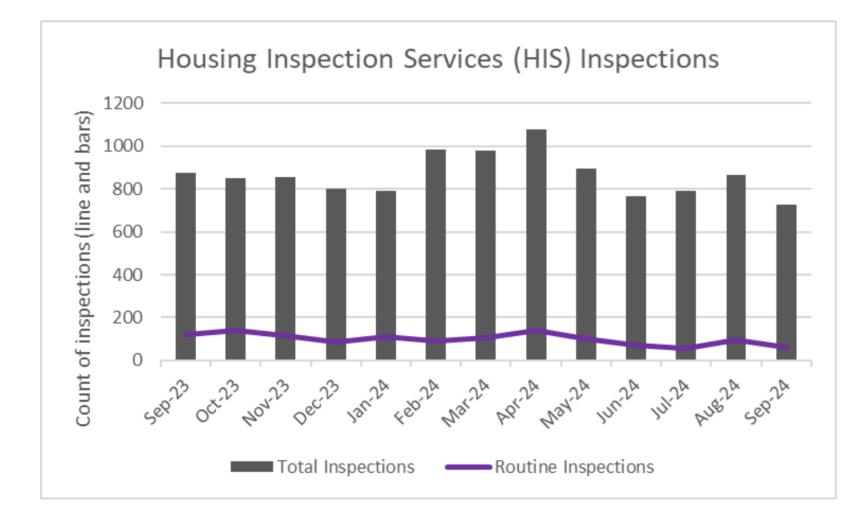
414

Building/Electrical/Plumbing Inspection Statistics – September 2024



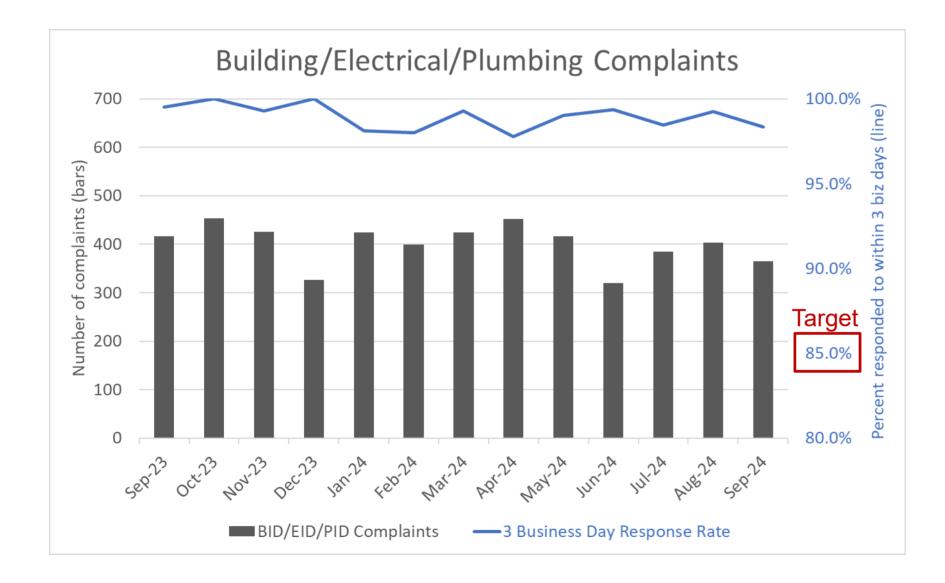
The Building, Electrical, and Plumbing Inspection Divisions completed 10,220 inspections in September, with 91% of them conducted within 2 business days of the requested date.

Housing Inspection Statistics – September 2024



Housing Inspection Services completed **727 inspections in September, with 62 of them being routine** inspections of multi-family housing.

Building/Electrical/Plumbing Complaint Statistics – September 2024

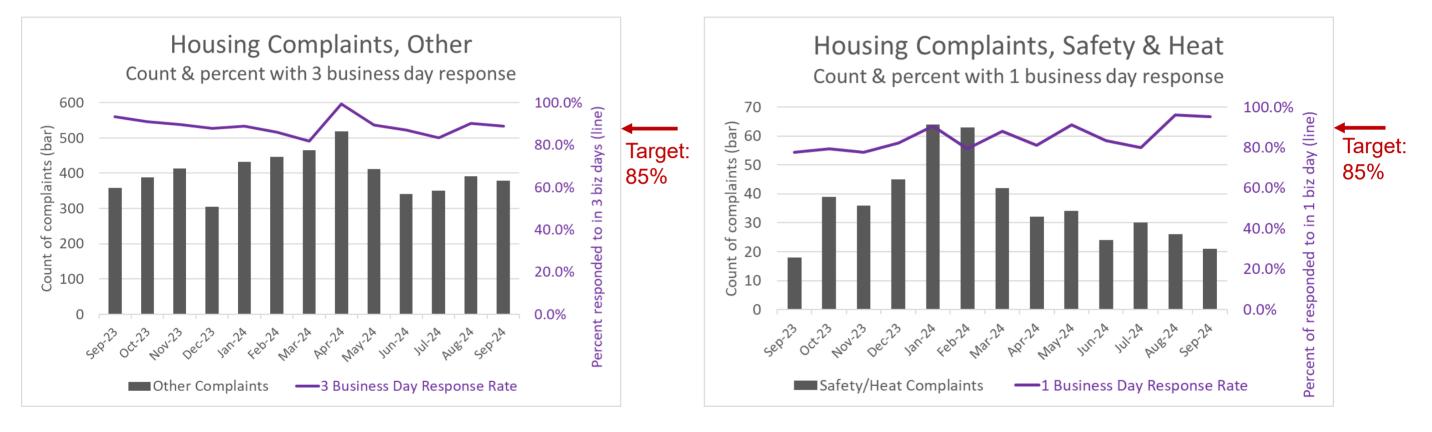


 The Building, Electrical, and Plumbing Inspection Divisions received 365 complaints in September and responded to 98% of them within 3 business days.

Code Enforcement Division

 Cases sent to Director's Hearing: 84

Housing Complaint Statistics – September 2024



- Housing Inspection Services received 379 other complaints and responded to 89% of them within 3 business days.
- Housing Inspection Services sent **36** cases to Director's Hearing and abated 410 cases with an NOV.
- Housing Inspection Services received 21 safety/heat complaints and responded to 95% of them within 1 business day.



THANK YOU