## EARLY INTERVENTION SYSTEM 1st & 2nd QUARTER 2024





**CITY & COUNTY OF SAN FRANCISCO** 

Police Department

## **TEAM**



Lieutenant Christopher Beauchamp



Sergeant Darwin Naval

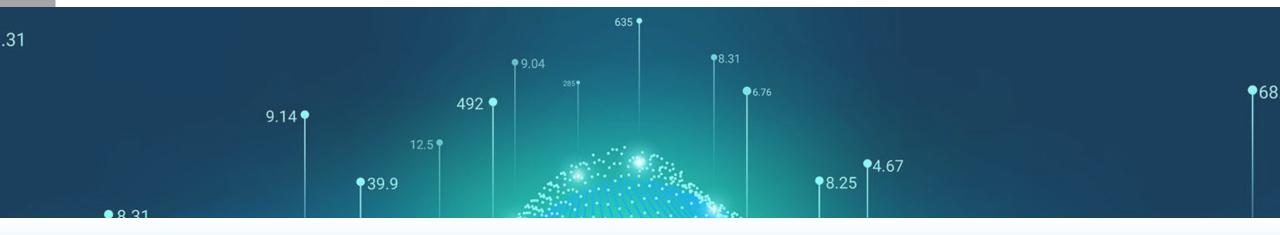


Wendy Leung




Stephanie Soileau





## PERFORMANCE INDICATORS



#### PERFORMANCE INDICATORS

- Use of Force
- Officer-Involved Shooting
- Officer-Involved Discharge
- EEO Complaints
- Civil Suits

- On-Duty Collisions
- DPA Complaints
- AD Cases
- Tort Claims
- Vehicle Pursuits

### INDICATOR POINTS BY QUARTER

	OIS	OID	UOF	DPA	IAD	EEO	Civil Suits	Tort Claims	Vehicle Pursuits	On-Duty Collision	Total
Q1 2024	0	1	458	99	51	11	5	16	0	0	641
Q2 2024	4	0	226	129	76	2	0	9	0	21	467

### INDICATOR POINTS BY QUARTER

	OIS	OID	UOF	DPA	IAD	EEO	Civil Suits	Tort Claims	Vehicle Pursuits	On-Duty Collision	Total
Q1 2024	0	1	458 ( <b>↓</b> 5.4%)	99	51	11	5	16	0	0	641
Q2 2024	4	0	226 ( <b>\$</b> 58.1%)	129	76	2	0	9	0	21	467

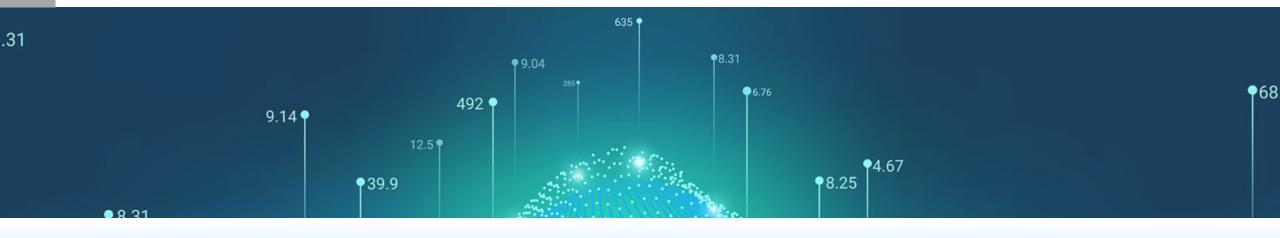
# INDICATOR POINTS BY STATION 1st QUARTER

	OIS	OID	UOF	DPA	IAD	EEO	CIVIL SUITS	TORT CLAIMS	VEHICLE PURSUITS	ON DUTY COLLISION	TOTAL
Central	0	0	40	3	5	0	0	0	0	0	48
Southern	0	0	45	6	8	0	0	4	0	0	63
Bayview	0	0	24	8	2	4	0	3	0	0	41
Mission	0	0	81	2	5	0	1	1	0	0	90
Northern	0	0	40	15	6	0	0	0	0	0	61
Park	0	0	9	6	3	1	0	0	0	0	19
Richmond	0	0	11	6	0	0	0	0	0	0	17
Ingleside	0	0	33	7	0	0	0	1	0	0	41
Taraval	0	0	18	6	3	0	0	0	0	0	27
Tenderloin	0	0	113	21	6	0	2	4	0	0	146


# INDICATOR POINTS BY STATION 2nd QUARTER

	OIS	OID	UOF	DPA	IAD	EEO	CIVIL SUITS	TORT CLAIMS	VEHICLE PURSUITS	ON DUTY COLLISION	TOTAL
Central	0	0	27	13	10	0	0	0	0	1	51
Southern	0	0	30	16	7	0	0	0	0	1	54
Bayview	4	0	11	12	7	1	0	1	0	2	38
Mission	0	0	37	12	10	0	0	2	0	4	65
Northern	0	0	13	5	5	0	0	0	0	1	24
Park	0	0	2	6	5	0	0	0	0	1	14
Richmond	0	0	8	0	1	0	0	0	0	3	12
Ingleside	0	0	9	5	3	0	0	0	0	1	18
Taraval	0	0	8	2	3	0	0	0	0	1	14
Tenderloin	0	0	60	25	9	0	0	3	0	2	99

#### Safety with Respect



## **ALERTS**



### **ALERTS**

	Q1 2024	
79 Members	1 Alert	79 Alerts
43 Members	2 Alerts	86 Alerts
13 Members	3 Alerts	39 Alerts
135 Members	At Least 1 Alert	204 Alerts

Q2 2024							
76 Members	1 Alert	76 Alerts					
19 Members	2 Alerts	38 Alerts					
95 Members	At Least 1 Alert	114 Alerts					

### **ALERTS**

	Q1 2024	
79 Members	1 Alert	79 Alerts
43 Members	2 Alerts	86 Alerts
13 Members	3 Alerts	39 Alerts
135 Members	At Least 1 Alert	204 Alerts ( <mark> </mark> 32.2%)

Q2 2024							
76 Members	1 Alert	76 Alerts					
19 Members	2 Alerts	38 Alerts					
95 Members	At Least 1 Alert	114 Alerts ( <mark>1</mark> 60.3%)					

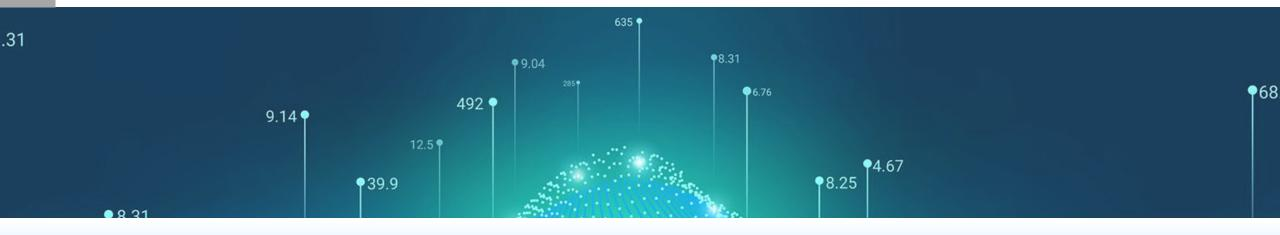
# ALERTS BY STATION 1st QUARTER

	OIS	OID	3+ UOF	3+ DPA	Any 5	4+ DPA	Any 6	Total
Central	0	0	1.5	0.33	1.33	1	8	12.16
Southern	0	0	8	0.5	1	0	7.33	16.83
Bayview	0	0	2	0.66	4.66	0	3	10.32
Mission	0	0	31	0.5	6.5	0	12.33	50.33
Northern	0	0	9	0	6.5	0	4	19.5
Park	0	0	1	0	0	0	2.5	3.5
Richmond	0	0	4	0	0	0	2	6
Ingleside	0	0	4	0	3	0	3.5	10.5
Taraval	0	0	1.5	0	0	0	0	1.5
Tenderloin	0	0	32	1	8	1	13.33	55.33


# ALERTS BY STATION 2nd QUARTER

	OIS	OID	3+ U0F	3+ DPA	Any 5	4+ DPA	Any 6	Total
Central	0	0	5	2	1	0	1.5	9.5
Southern	0	0	9.33	0	1	0	5.5	15.83
Bayview	4	0	2	1	0	0	1	8
Mission	0	0	13	0	3	0	9	25
Northern	0	0	2	1	1	0	1.5	5.5
Park	0	0	0	0	0	0	1	1
Richmond	0	0	1	0	0	0	0	1
Ingleside	0	0	1.33	0	0	0	4.5	5.83
Taraval	0	0	2	0	0	0	1.5	3.5
Tenderloin	0	0	22	0	4	0	8	34

#### Safety with Respect



## INTERVENTIONS



### **INTERVENTIONS**



	Active Interventions	Interventions Closed	Total
Q1 2024	3	0	3
Q2 2024	3	1	2

#### Safety with Respect



